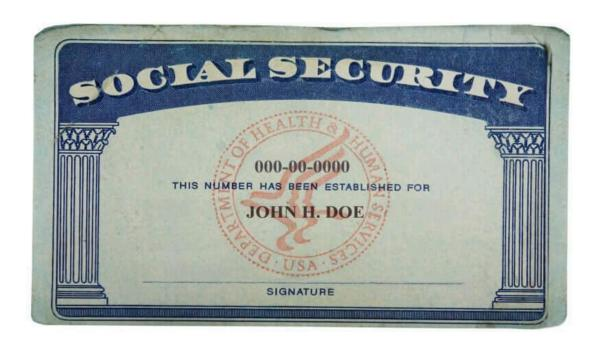


# Replacement social security card Social security card replacement



Replacement social security card, Social Security cards are crucial documents that serve as proof of an individual's identity and Social Security number (SSN). The SSN is a unique nine-digit number issued by the Social Security Administration (SSA) to eligible citizens and permanent residents of the United States. The SSN is used for various purposes, including employment, receiving government benefits, and filing taxes. Therefore, it is essential to keep your Social Security card safe and secure.

Unfortunately, there may be instances where you need to replace a lost or stolen Social Security card. If this happens, it is crucial to act promptly to prevent identity theft and ensure that your SSN is not used for fraudulent activities. The process for replacing a lost or stolen Social Security card is relatively straightforward, but there are some steps you need to follow.

The SSA is responsible for issuing Social Security cards and replacing lost or stolen cards. To replace a lost or stolen card, you must first gather the necessary documentation to prove your identity and citizenship or legal immigration status. Once you have the required documents, you can apply for a replacement card online, by mail, or in person at a local Social Security office. The SSA will review your application and documents, and if everything is in order, they will issue you a new Social Security card free of charge. social security card replacement.

It's worth noting that while you can request a replacement card, you should only do so if necessary. The SSA recommends that you keep your Social Security card in a safe place and only take it out when required. Additionally, you should not carry your Social Security card with you on a daily basis, as this increases the risk of loss or theft. By taking proper precautions and promptly replacing a lost or stolen card, you can protect your identity and ensure that your SSN remains secure.

## How to get a new social security card

To obtain a new card, there are several steps that you need to follow. First, you should gather all the necessary documents that are required to apply for a new card. You will need to provide proof of your identity, immigration status, and U.S. citizenship or lawful alien status. <a href="replacesocial security card">replacesocial security card</a>.

The documents that you can use as proof of identity include a U.S. driver's license, a state-issued identification card, or a U.S. passport. If you are not a U.S. citizen, you will need to provide proof of your immigration status, such as a permanent resident card or a work permit. To prove your U.S. citizenship, you can provide a U.S. birth certificate or a U.S. passport.

Once you have gathered all the necessary documents, you can apply for a new social security card by filling out an application form. You can download the application form from the Social Security Administration's website or obtain a copy from your local Social Security office.

After completing the application form, you should submit it to your local S S office, along with the original documents that you have gathered. You can mail the documents or bring them in person. It is important to note that the Social Security Administration will not accept photocopies or notarized copies of your documents. how to get a new social security card.

Once the Social Security Administration receives your application and documents, they will review them and processing your request. If everything is in order, you should receive your new social security card in the mail within two to four weeks. how to get a replacement social security card.

It is important to keep in mind that there is no fee to obtain a new social security card. If anyone asks you to pay a fee, it is a scam and you should report it to the Social Security Administration.

In conclusion, getting a new social security card requires you to gather the necessary documents, fill out an application form, and submit it to your local Social Security office. The process is free and relatively straightforward, but it can take some time for the Social Security Administration to process your request. social security name change.

### Social security card name change

Changing the name on a card is a straightforward process, but it does require proper documentation and following specific steps. The Social Security Administration (SSA) is the government agency responsible for issuing social security cards and processing name changes. lost social security card.

To change the name on a social security card, you will need to provide the SSA with original documentation that shows your current legal name and the name you wish to use. Acceptable documents include a marriage certificate, divorce decree, or court order authorizing the name change. You will also need to provide proof of identity, such as a driver's license or passport.

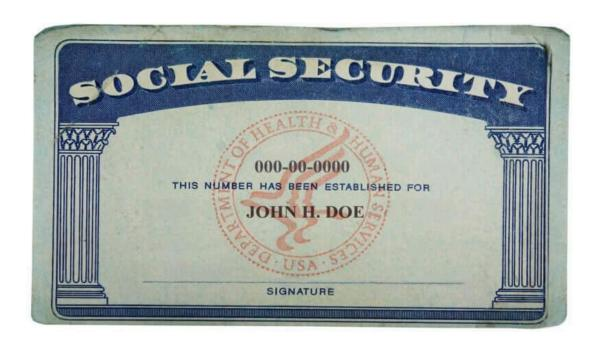
Once you have gathered the necessary documents, you can apply for a name change on your social security card by visiting your local SSA office or by mail. If you apply in person, you can usually receive your new social security card within 10 business days. If you apply by mail, it may take longer to receive your new card.

It is important to note that changing the name on your social security card does not automatically change the name on your driver's license, passport, or other forms of identification. You will need to update those documents separately with the appropriate agencies. how to get replacement social security card.

In addition, changing the name on your social security card may affect your tax records and other government benefits. It is recommended to contact the IRS and other relevant agencies to notify them of the name change.

Overall, changing the name on a social security card is a relatively simple process, but it does require proper documentation and following specific steps. It is important to ensure that your legal name and social security card are up to date to avoid any potential issues with government benefits, tax records, or other forms of identification. <a href="https://document.com/how-to-get a social security">how to get a social security card</a>.

How to replace social security card



If you need to replace your Social Security card, there are a few steps you'll need to follow. First, gather documents that prove your identity, age, and U.S. citizenship or current immigration status. These documents will need to be originals or certified copies, and you'll need to provide different documents depending on your situation. For example, if you are a U.S. citizen, you'll need to provide a U.S. driver's license, a state-issued identification card, or a U.S. passport as proof of identity. new social security card.

Next, you'll need to fill out an application for a replacement card, which you can find on the Social Security Administration's website. Once you've completed the application, you can either mail it in or bring it to your local Social Security office. If you choose to mail it, be sure to send it using certified mail so that you have proof that it was received.

Once the Social Security Administration has received your application and verified your documents, they will process your request and mail your new card to you. This can take several weeks, so it's a good idea to request a replacement card as soon as you realize that you need one.

It's important to note that you can only request a replacement card a limited number of times per year, so be sure to keep track of your card and only request a replacement when it's necessary. If you need to replace a card for a child under the age of 12, you'll need to follow the same steps, but you'll also need to provide evidence of the child's relationship to you. social security replacement card.

If you have any questions or concerns about replacing your Social Security card, you can contact the Social Security Administration directly for assistance. They have a team of experts who can help you navigate the process and ensure that everything is done correctly.

#### Replacement social security card for child

If you need to replace a social security card for a child, there are a few steps you will need to take. The process is relatively straightforward, but it does require some documentation and potentially a visit to a social security administration office.

First, you will need to gather the necessary documents to prove the child's identity and citizenship. This can include a birth certificate, passport, or other government-issued ID. You will also need to provide evidence of the child's age and identity, such as a hospital record or religious record showing the child's date of birth. social security card application.

Once you have gathered all of the necessary documents, you can apply for a replacement social security card online, by mail, or in person at a social security administration office. The online application is the most convenient option, but it is only available to adults who are applying for a replacement card for themselves. If you are applying for a child, you will need to use the mail or in-person option.

When applying by mail, you will need to fill out an application form and mail it, along with the original documents, to the social security administration. It is important to note that you should never mail original documents unless specifically instructed to do so by the social security administration. If you prefer to apply in person, you can visit your local social security administration office and bring the completed application and original documents with you. You

can find the nearest office by visiting the social security administration's website. ss card replacement.

In most cases, you will receive the replacement social security card within 10 to 14 business days after the social security administration receives your application. If you need the card sooner, you can request expedited service, but you will need to provide proof of a compelling reason for the rush, such as a job offer that requires proof of social security number.

It is important to keep in mind that a social security card is a valuable document, and it should be kept in a safe place to prevent identity theft. If you suspect that your child's social security card has been stolen or misused, you should contact the social security administration immediately to report the problem and take steps to protect your child's identity. social security card name change.

#### Apply for social security card online

Applying for a social security card online is a convenient and efficient way to obtain this important identification document. To be eligible to apply online, you must be a U.S. citizen aged 18 or older with a valid mailing address, and you must not be requesting a name change or any other change to your social security number record.

The first step in applying for a social security card online is to create a my Social Security account on the Social Security Administration's (SSA) website. This account allows you to access your social security records and manage your benefits online. To create an account, you will need to provide personal information, such as your name, Social Security number, and date of birth, as well as create a username and password.

Once you have created your my Social Security account, you can begin the online application process for a social security card. The application will ask for various pieces of information, such as your name, address, and citizenship status. You will also need to provide

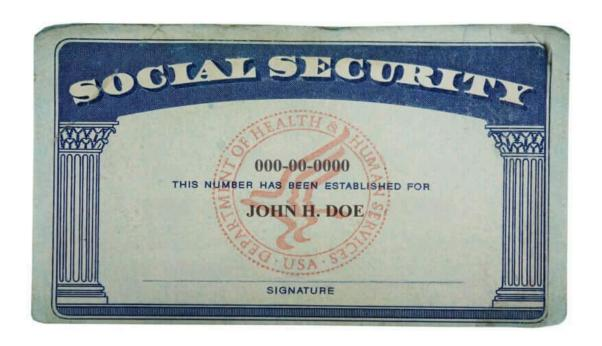
documentation to verify your identity, such as a driver's license or passport. <u>how to replace social security card</u>.

After you have completed the online application and submitted all required documentation, the SSA will review your application and, if approved, will mail your social security card to the address you provided. The entire process typically takes about 10-14 business days.

It is important to note that, if you are not eligible to apply for a card online, you will need to apply in person at a local SSA office. You can find the nearest office by visiting the SSA's website and using the office locator tool. When applying in person, you will need to bring original documents, such as a birth certificate and driver's license, to verify your identity and citizenship status.

Overall, applying for a social security card online is a simple and convenient process that can save you time and effort. However, if you are not eligible to apply online or prefer to apply in person, you can still do so at a local SSA office. replace social security card online.

Replace lost social security card



Losing your Social Security card can be a stressful and frustrating experience, but it's important to take action as soon as you realize it's missing. Your Social Security number is a crucial piece of personal information that can be used for identity theft and other fraudulent activities, so it's essential to replace your card and protect yourself from potential harm. replacement social security card for child. apply for social security card.

The first step in replacing a lost Social Security card is to visit the Social Security Administration's website and complete an application. You can find the application online at ssa.gov, and it only takes a few minutes to fill out. Be sure to provide accurate and up-to-date information, including your full name, address, date of birth, and parents' names.

Once you've completed the application, you'll need to gather the required documents to prove your identity and citizenship. The Social Security Administration accepts a variety of documents, including a U.S. passport, driver's license, or state-issued ID card. If you're not a U.S. citizen, you'll need to provide a foreign passport with a valid work authorization, or a valid employment authorization document.

After you've gathered your documents, you can submit your application and documents online, by mail, or in person at your local Social Security office. If you choose to apply in person, be sure to make an appointment ahead of time to avoid long wait times. get replacement social security card.

Once your application and documents have been reviewed and approved, you'll receive a new Social Security card in the mail within 10 to 14 business days. It's important to keep your new card in a safe place and not carry it with you unless absolutely necessary.

In addition to replacing your lost card, it's also a good idea to monitor your credit report and financial statements for any unusual activity. If you notice any suspicious charges or activity, be sure to report them to your financial institution and the authorities right away. By taking these steps, you can protect yourself from identity theft and ensure that your personal information remains safe and secure.

#### Why buy a social security card from Elite Tech Tools

Elite Tech Tools is a reputable company that offers a variety of services and products designed to help individuals and businesses stay organized and efficient. One of the products they offer is a replacement social security card. There are several reasons why someone might choose to purchase a social security card from Elite Tech Tools. get a replacement card.

First and foremost, Elite Tech Tools is a trusted source for this type of product. They have a proven track record of providing high-quality services and products to their customers, and their social security cards are no exception. When you purchase a social security card from Elite Tech Tools, you can be confident that you are getting a genuine, government-issued card that is fully legal and accurate. social security card replacement.

Another reason to consider buying a social security card from Elite Tech Tools is the convenience factor. If you have lost your social security card or it has been damaged or destroyed, getting a replacement can be a time-consuming and frustrating process. Elite Tech Tools makes it easy to get a replacement card quickly and easily, without having to go through the hassle of dealing with government bureaucracy. Simply place your order online, provide

the necessary identifying information, and your new card will be on its way to you in no time. apply for social security card.

In addition to the convenience factor, Elite Tech Tools also offers excellent customer service. If you have any questions or concerns about your order, their knowledgeable and helpful staff are always available to assist you. They will work with you to ensure that your order is processed quickly and accurately, and they will do everything they can to make the process as smooth and stress-free as possible.

Overall, there are many good reasons to consider buying a social security card from Elite Tech Tools. Whether you need a replacement card due to loss or damage, or you simply want to have an extra copy on hand for your records, Elite Tech Tools is a reliable and convenient choice. With their commitment to quality, customer service, and convenience, you can trust Elite Tech Tools to provide you with the card you need, when you need it. <a href="https://documents.com/how-to-get/a copy-of-social-security-card">how to get a copy-of-social-security-card</a>.