


Niwala White Sandstone


Niwala White Sandstone; White Surface for Your Flooring

MATERIALS Work-tops.com



<u>Niwala White Sandstone</u> is a fine-grained, light-creamy stone mined in Spain and is rich in fossils. This stone is perfect for paving tiles, monuments, stairs, mosaics, landscaping, building stones, ornamental stones, and other design projects. The warm white of Niwala White appeals to people looking for a stone to pave the area around a pool and those who want to stand out with a classy and lovely facade in their residence or architectural projects bearing their name. Small beige spots on the compacted white surface, left over from fossils and shells, give it its unmatched beauty. There won't be any extremely cold or extremely hot temperatures, which is another appealing feature.

Why Does White Sandstone Popular Among Homeowners:



It's Enduring

Although Sandstone is not as robust as granite, it is still fairly durable, mainly when properly maintained and cared for. It has a long lifespan. You can be sure that stone will endure if you learn how to maintain it properly.

It is Affordable

<u>Sandstone</u> is inexpensive compared to other natural stones now available on the market. With this material, you can be sure you will receive a high-quality item without spending a fortune!

The beauty of this material is just one of the numerous factors contributing to its popularity. It will bring vibrant accents to your Home because it is available in various hues and designs. Additionally, it successfully blends the unique beauty of rock and earth.

It is Complementary to All Seasons

Any season can be successfully used with Sandstone. The material will maintain its coolness during the summer and its warmth during the winter.

Can Sandstone Surfaces be Sealed?



Natural Sandstone is a porous, soft stone that allows moisture to pass through its surface. It is advised to seal your paving because of this. This shields the stone stops any stains and helps stop the buildup of unwanted growths like algae, moss, or mold, which flourish in moist situations.

To prevent stains while being installed, you can seal your stone slabs before laying them out or wait a year before applying the sealer to give the stone a lovely worn appearance. Depending

on how porous your Sandstone has become, it is advised to seal it periodically.



Maintenance of Sandstone for Flooring?

Sandstone, in contrast to artificial materials, needs very little upkeep. The most significant care sandstone needs are periodic cleaning to maintain its beautiful looks. The requisite repairs are not frequently needed and are cheap. You can even primarily take care of it for yourself. Wash it with a mixture of water and liquid chlorine used in swimming pools. To remove any remaining dirt, rinse it with water and a soft brush. All you have to do to maintain the durability and aesthetic quality of your sandstone finish is this.


Benefits of Sandstone Flooring:



Natural Beauty

Sandstone flooring is a clear example of the unmistakable quality that comes from natural materials. Sandstone can cover a broad spectrum of colors, from medium-tone whites to multicoloured maelstroms and back to charcoal and black, but it never loses the sense of earth and rock that many of its imitators tend to lack.

Durability



Sandstone is not as durable as slate or granite, but it is still robust enough to last for many years with the proper maintenance.

Uniqueness

The colours, patterns, and tints found in each Sandstone piece are distinct and diverse because Sandstone is a product of nature. Sandstone is extracted from the ground in enormous slabs, which are subsequently treated and divided into smaller pieces.

Pick the Best Stone from Our Sandstone Collection:

Get these versatile stones for your kitchen at the best price.

- Buff Brown
- <u>Autumn Brown Swan Finish Sandstone</u>
- Kandla Grey Sandstone
- <u>Mint Fossil Calibrated</u>