

## black pearl

# Black Pearl: Take Home this Elegant One for Your Countertops

#### **MATERIALS**



Black Pearl Granite is a black and dark grey stone with flecks. It is ideal for your needs, whether you intend to use it in commercial or residential setups. It is best used on the interiors and can be featured as your primary color. When it comes to granite, few slabs can evoke such a magical or mysterious appearance as black granite. Perhaps it is because black is the absence of all colors of light, but black granite can evoke emotions such as powerful, practical, and glamorous.

Black Pearl Granite, discovered in India, is a black and dark grey stone with silver mica flecks. It looks best on the inside and can be used as a countertop centerpiece or an eye-catching

backsplash.




Black Pearl granite tiles Countertops are an example of dependable granite that appears to defy trends and remain relevant. Dark, black granite has been a favorite of homeowners and fabricators. Black Pearl top does not have the veining that lighter stones do.

It is also very consistent when it comes to color matching with other slabs. The natural beauty of the Black Pearl Granite countertops is highlighted by the granite's glint of light. Rich dark accents and deep tones are used. It is an excellent granite color for a home kitchen or office. Granite, as a natural, hardworking, and durable surface, is an excellent investment for your home or office.

## Elegant Appearance of Black pearl UK:



Black Pearl granite is one of the most popular granites, not only because of its low cost but also because of its versatility and dark, elegant appearance. Although its base color is black, the granite contains many other subtle colors that set it apart from other traditional black stones. Black Pearl stones is a dark, speckled background with silver, blue, green, and grey. This means that it complements most color schemes and styles, both contemporary and traditional, and works especially well with metallic and block colors




#### Sealing your black pearl stone:




A sealant will be applied to the surface of the Black Pearl UK to prevent liquids from readily absorbing. As natural granite is porous, sealants are used to protect the stone. Sealing the surface is the first step in keeping it in good condition. It helps to periodically test Black Pearl Granite for leaks to see whether it needs to be resealed. If the slab readily absorbs the water, it must be sealed every six to twelve months. Put a couple of ounces of water on the surface to see if it's "thirsty."

ABSOLUTE BLACK	BLACK BEAUTY	BLACK MARINACE
GRANITE	GRANITE	GRANITE



### **Cleaning Your Black Pearl Granite Worktop Surface:**



In addition to cleaning Black Pearl on a daily basis, and especially if your sealer has worn down or dissolved, you may find that you need to remove a stain of some kind. When this happens, you will require a different type of cleaner. There are a variety of speciality cleaners

available that are designed to remove specific types of discolorations. These cleaners are also known as stain removers. Depending on the type of stain or discoloration, you will require a remover designed for that substance.



Maintaining Your Black Pearl countertop:



It really comes down to developing a regular cleaning and sealing routine for your natural Black Pearl Granite surface. Once you've got the routine down, it'll be second nature.

- Clean any debris from the surface with a pH-neutral cleaner to keep the sealer from breaking down.
- When your granite surface becomes "thirsty"\*, reseal it.
- Using a heavily protected stone polish on a regular basis gradually maintains the sealer on the natural stone's surface.

#### **Black Pearl Granite Tiles**

Black Pearl Granite a versatile surface that can be used for kitchen worktops, flooring, bathroom, staircases, cladding.