


Numerous Wall Stone Idea for Unique Interior Designs



Many think that natural wall stone is limited to choice for homes of a certain size and style but you might be surprised by how effortlessly it can also be integrated into any kind of decors types, be it modern or even cottage. For a real showstopper, consider installing a stone wall floor-to-ceiling behind a modernist staircase. If you're looking for a more subtle way to add stone, then a stone backsplash in the kitchen is classic.

Let's Discover Some Interesting Wall Stone Ideas

1. Brick Wall for Kitchen Splashback



A brick wall stone is possible in a wide range of colours, styles, and shapes. Use it for your kitchen splashback and keep the attention of onlookers hooked. kitchen splashback will add

2. Grand Hall Room with Stone



With so many sleek and modern solutions available, stone cladding is a marvellous option for a contemporary interior design that is responsive to its surroundings.

3. Granite Stone Wall for Kitchen Island Support



A kitchen island made of natural stone requires something very durable and sturdy for its support. What better than <u>granite</u> for this purpose, right? You must be knowing that granite is among one of the hardest natural materials discovered. It is because of its durability and toughness, that granite has remained a favourite amongst many architectural interior designers.

4. Kitchen Archway with Stone Wall Material



Indoor arches were once thought to be incredibly out of date and a craze from the 1960s and 1970s. But, like with many other fashions in design, what was once outdated is now fashionable once more, and arches are a good example of incorporating wall stone designs.

5. Quartzite Block Walls in the Bathhouse



<u>Quartzite</u> may help you create the shower of your wildest fantasies since it is strong, simple to maintain, and offered in a broad variety of eye-catching hues and designs. The solid structure of quartzite makes it resilient. As a result, it is less likely to absorb moisture.

6. Rejuvenating Marble Shower Walls




Even just looking at marble's magnificent beauty can be soothing. As a bathroom wall stone, its cold surface is an advantage. However, if you plan to <u>install marble</u> in your bathrooms, you must remember that, like any natural stone, it requires regular sealing and proper cleaning. If upkeep is a problem, use a natural stone that can withstand stains while maintaining the spa's serene look.

7. Stone Fire Hearth Wall in the Living room



Fires and stoves come in a variety of forms, which can help your living room cross the threshold between "vintage" and "innovative." A large, elaborate fireplace would go in seamlessly with a classically designed living room. In a similar manner, a hole-in-the-wall installation is the most creative option available.

8. Stone Wall for Bathroom Splashback



Stone splashbacks are a long-lasting solution because of their exceptional strength and durability. Wall stone splashbacks are not only beautiful and sophisticated, but also incredibly fire, moisture, and stain-resistant.

9. Outdoor Shower Area with Rock Walls and Pebble Floors

When you're ready to sell your house, installing an outdoor shower to it is a fantastic way to boost its value and possibly get more money for it. Having a wall stone shower is even better as they add artistic beauty. Since few properties have it, it makes it special, and interested buyers will always think twice before declining your offer.

10. Fire Hearth that Extends Up to Wall




You can extend your fire hearth up a wall to add interest to the interior decor. Non-flammable materials, such as stone or brick are used to construct a fireplace. The non-combustible material that surrounds and extends beyond a fireplace opening is called the hearth extension. Sparks from the fireplace are kept from escaping and setting off neighbouring combustibles with the use of hearths and hearth extensions.

11. Stone Feature Wall in Living Room



A stunning feature wall stone is a thing of timeless, powerful, and modern beauty. Since ancient times, homes have been constructed out of stone. Sandy, beige, honey, or grey hues of natural stones are some of the top choices for solid, rustic, and exquisite feature walls.

12. Inter-room Arch with Wall Stone



In the world of interior design, the inter-room arch holds a distinctive significance. By taking the place of the typical doorway, it can both draw attention to itself and become the focal point of the room. For a very long time, elegant arches have been used frequently in architecture; they lend an interior sophistication and grandeur.

13. Open Plan Room with Stone Cladding



An open plan living space already looks lavish, so if you are planning to have a stone cladding wall, you can expect a sophisticated and luxurious touch to your interiors.

14. Multi-Colour Living Room Wall Stone




If you are somebody that likes quirky designs, a multi-colored stone wall is the best way to achieve so.

15. Stone Carving on an Interior Wall



By adding stone-carved walls to your interiors, you can give them a more classic appearance and bring them closer to the earlier era when styles like Rococo, Victorian, and many others were popular. Your property's worth is greatly increased by stone carved walls.

16. Stone Cladding Behind the Headboard for Vintage Bedroom



To create a vintage bedroom impression, you can install natural stone wall panelling behind your bed with real stone blocks in their natural weathered appearance. Additionally, you can also use the panelling as a distinctive gallery wall made of family picture frames and other decors.